

# Cambridge International AS & A Level

PHYSICS 9702/31

Paper 3 Advanced Practical Skills 1

May/June 2020

CONFIDENTIAL INSTRUCTIONS


This document gives details of how to prepare for and administer the practical exam.

The information in this document and the identity of any materials supplied by Cambridge International are confidential and must NOT reach candidates either directly or indirectly.

The supervisor must complete the report at the end of this document and return it with the scripts.

#### **INSTRUCTIONS**

If you have any queries regarding these confidential instructions, contact Cambridge International stating the centre number, the syllabus and component number and the nature of the query.
 email info@cambridgeinternational.org
 phone +44 1223 553554



# General information about practical exams

Centres must follow the guidance on science practical exams given in the Cambridge Handbook.

# Safety

Supervisors must follow national and local regulations relating to safety and first aid.

Only those procedures described in the question paper should be attempted.

Supervisors must inform candidates that materials and apparatus used in the exam should be treated with caution. Suitable eye protection should be used where necessary.

#### Before the exam

- The packets containing the question papers must not be opened before the exam.
- It is assumed that standard school laboratory facilities, as indicated in the *Guide to Planning Practical Science*, will be available.
- Spare materials and apparatus for the tasks set must be available for candidates, if required.

# **During the exam**

- It must be made clear to candidates at the start of the exam that they may request spare materials and apparatus for the tasks set.
- Where specified, the supervisor must perform the experiments and record the results as instructed.
  This must be done out of sight of the candidates, using the same materials and apparatus as the candidates.
- Any assistance provided to candidates must be recorded in the supervisor's report.
- If any materials or apparatus need to be replaced, for example, in the event of breakage or loss, this must be recorded in the supervisor's report.

### After the exam

- The supervisor must complete a report for each practical session held and each laboratory used.
- Each packet of scripts returned to Cambridge International must contain the following items:
  - the scripts of the candidates specified on the bar code label provided
  - the supervisor's results relevant to these candidates
  - the supervisor's reports relevant to these candidates
  - seating plans for each practical session, referring to each candidate by candidate number
  - the attendance register.

# Specific information for this practical exam

The supervisor must be a teacher of Physics or other competent physicist. During the exam, the supervisor (NOT the invigilator) should obtain a sample set of numerical results by following the relevant steps in the question paper. The results should be clearly labelled 'Supervisor's results' and recorded on the supervisor's report or on a spare copy of the question paper.

# Organisation of the exam

- The number of sets of apparatus provided for each experiment should be  $\frac{1}{2}N$ , where N is the number of candidates taking the exam.
- Candidates should not be provided with any additional apparatus beyond that specified in these instructions.
- Candidates should be allowed access to the apparatus for each experiment for one hour only.
- After spending one hour on one experiment, candidates should change over to the other experiment.
- The order in which a candidate attempts the two experiments is immaterial.

#### Assistance to candidates

- Candidates should be informed that, if they find themselves in real difficulty, they may ask the supervisor for practical assistance, but that the extent of this assistance will be reported to the Examiner, who may not award full credit for the relevant skills.
- Assistance should only be given when it is asked for by a candidate or where apparatus is seen to have developed a fault.
- Assistance should be restricted to enabling candidates to make observations and measurements.
  Observations and measurements must **not** be made for candidates, and no help should be given with data analysis or evaluation.
- In cases of faulty apparatus that prevent the required measurements being taken, the supervisor should allow extra time to give the candidate a fair opportunity to perform the experiment as if the fault had not been present.
- Any assistance or extra time given to candidates must be recorded in the supervisor's report.

### Materials and apparatus for Question 1 (per set of apparatus unless otherwise specified)

- 1.5 V dry cell with terminals.
- Digital voltmeter with range 0–2000 mV (or 0–2 V) reading to the nearest 1 mV (or 0.001 V).
  If a digital multimeter is used, the range should be fixed and any unused terminals should be covered.
- Resistors of resistance  $12\Omega$ ,  $15\Omega$ ,  $18\Omega$ ,  $22\Omega$ ,  $27\Omega$ ,  $33\Omega$  and  $39\Omega$ . Each resistor should be labelled with its resistance value. See Note 1.
- Two more resistors each of resistance 22 Ω. See Note 1 and Note 2.
- Three component holders for resistors. Two of the holders should be labelled X and the other holder should be labelled R. See Note 2.
- Nine connecting leads.
- Switch.
- Small container for the resistors.

#### Notes

- 1 The resistors should have a minimum power rating of 0.25W and a maximum tolerance of 5% (e.g. RS Components stock number 386-468).
- **2** A  $22\Omega$  resistor should be placed in each of the component holders marked X. Tape should be used to hide the values of their resistances.
- 3 The apparatus should be laid out on the bench. If the apparatus is to be used by another candidate, then it should be dismantled and restored to its original state.

# Materials and apparatus for Question 2 (per set of apparatus unless otherwise specified)

- Two stands each of height at least 60 cm.
- Two bosses.
- Two clamps.
- Two expendable springs each with approximate outside diameter 15 mm, approximate coiled length 20 mm and approximate spring constant 25 N m<sup>-1</sup> (e.g. Philip Harris product code B8G87194). See Note 1.
- Stop-watch reading to 0.1s or better.
- Wooden metre rule with a millimetre scale. See Note 2 and Note 3.
- Card. See Note 2.
- 180° protractor with 1° divisions.

#### **Notes**

1 The springs should be connected together as shown in Fig. 2.1. A string loop of approximate circumference 10 cm should be attached to one of the springs.



Fig. 2.1

2 On the card, write the value of the mass *M* of the metre rule to the nearest 0.001 kg, as shown in Fig. 2.2.

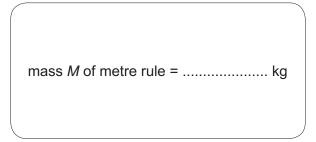


Fig. 2.2

3 The spring combination should be attached to the metre rule using transparent adhesive tape to secure the string to the rule. The distance between the zero end of the rule and the string should be 1.0 cm, as shown in Fig. 2.3.

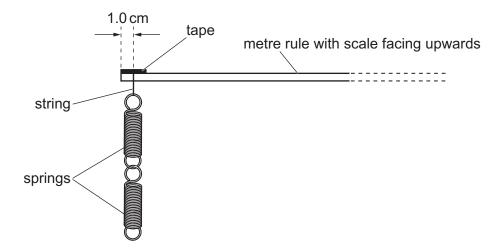


Fig. 2.3

4 The apparatus should be laid out on the bench. If the apparatus is to be used by another candidate, then it should be dismantled and restored to its original state.

Permission to reproduce items where third-party owned material protected by copyright is included has been sought and cleared where possible. Every reasonable effort has been made by the publisher (UCLES) to trace copyright holders, but if any items requiring clearance have unwittingly been included, the publisher will be pleased to make amends at the earliest possible opportunity.

To avoid the issue of disclosure of answer-related information to candidates, all copyright acknowledgements are reproduced online in the Cambridge Assessment International Education Copyright Acknowledgements Booklet. This is produced for each series of examinations and is freely available to download at www.cambridgeinternational.org after the live examination series.

Cambridge Assessment International Education is part of the Cambridge Assessment Group. Cambridge Assessment is the brand name of the University of Cambridge Local Examinations Syndicate (UCLES), which itself is a department of the University of Cambridge.

# Supervisor's report

Syllabus and component number			/		
Centre number					
Centre name	 	 		 	
Time of the practical session	 	 		 	
Laboratory name/number	 	 		 	

Give details of any difficulties experienced by the centre or by candidates (include the relevant candidate names and candidate numbers).

You must include:

- any difficulties experienced by the centre in the preparation of materials
- any difficulties experienced by candidates, e.g. due to faulty materials or apparatus
- any specific assistance given to candidates.

_			
Dec	:lar	atio	าท

1	Each packet that I am returning to Cambridge International contains the following items:
	the scripts of the candidates specified on the bar code label provided
	the supervisor's results relevant to these candidates
	the supervisor's reports relevant to these candidates
	seating plans for each practical session, referring to each candidate by candidate number
	the attendance register.
2	Where the practical exam has taken place in more than one practical session, I have clearly labelled the supervisor's results, supervisor's reports and seating plans with the time and laboratory name/number for each practical session.
3	I have included details of difficulties relating to each practical session experienced by the centre or by candidates.
4	I have reported any other adverse circumstances affecting candidates, e.g. illness, bereavement or temporary injury, directly to Cambridge International on a <i>special consideration form</i> .
Si	gned (supervisor)
Na	ame (in block capitals)
@ I	ICLES 2020 9702/31/CI/M/ I/20

© UCLES 2020 9702/31/CI/M/J/20